

Excavator
Cane Loader
Conversion



MCL135 Excavator Cane Loader Conversion



DRIVE SYSTEM

Hydrostatic Two speed Four wheel drive Maximum speed: 20 km/h

AXLES AND TYRES

Rigid front axle Oscillating and steering rear

Tyre size - 600/55-26.5 high flotation

BOOM, GRAB AND PUSHPILER

Double acting - boom & dipper arm Infinitely continuous slew action Push piler - infinitely

adjustable tine positioning,

hydraulic height adjustment

grapple arrangement dangle type, fore/aft pivoting grapple capacity - 0.6 m² (standard)

HYDRAULIC SYSTEM AND STEERING

Oscillation lock cylinders (OLC) - rear axle, for enhanced stability

Independent steering system

ELECTRICAL

Worklights Reverse alarm

BRAKES

Hydrostatic dynamic braking system Spring applied, hydraulic release park brake - on all four wheels

CAB

Superior visibility - operator always faces the load Machine systems monitoring and warning indicators Cab door opening window & fully opening front windscreen Ergonomic operator controls

Joystick and Steering Wheel Fully adjustable steering wheel control column Comfortable and adjustable suspension seat.

WEIGHT & DIMENSIONS

Lift capacity at maximum reach (sides/fore/aft) 1 175 kg*

Maximum load over height

Operating weight 15 560 Kg

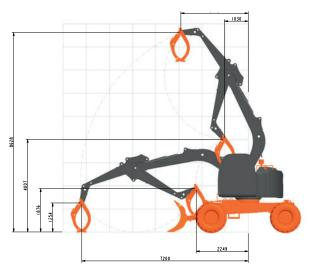
* Lift capacities are based on machine standing on level, firm, and uniform ground. User must make allowance for job conditions such as soft or uneven around, out of level conditions, side loads, sudden stopping of loads, hazardous conditions, experience of personnel, etc.

OPTIONS

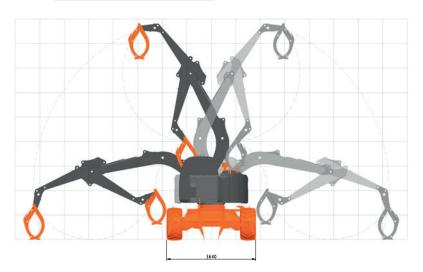
GP bucket attachment track width, 3.0 m or 3.6 m

Dimensions


SIDE VIEW (USAGE)



SIDE VIEW (USAGE)



SIDE VIEW (TRANSPORT)



Bell Equipment provides a professional and thorough approach to machine conversions in our pursuit to meet our customers' unique application needs.

All dimensions are shown in millimetres, unless otherwise stated between brackets. Under our policy of continuous improvement, we reserve the right to change technical data and design without prior notice. Photographs featured in this brochure may include optional equipment.

BELL INTERNATIONAL: Tel: +27 (0)35-907 9431

E-mail: marketing@bellequipment.com

Web: www.bellequipment.com

Tel: +44 (0)1283-712862 Tel: +49 (0)6631 / 91-13-0

Tel: +27 (0)11-928-9700 Tel: +7-495-287-80-02

Tel: +1 (704) 655 2802 Tel: +33 (0)5-55-89-23-56 Tel: +61 (0)8-9355-2442

Strong Reliable Machines Strong Reliable Support

